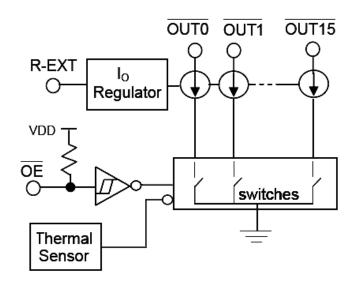
All-Ways-On High-Power LED Driver

Features:

- Constant output current invariant to load voltage change
- Output current adjusted through an external resistor
- Allow Load Supply Voltage drift about 17v(max)
- Schmitt trigger input
- ■5V supply voltage
- Built-in thermal protection
- "Pb-free" package




| | | MBI1801 | MBI1802 | MBI1804 | MBI1816 |
|---|--------------------------|---------|---------|---------|---------|
| Constant-current outputchannels | | 1 | 2 | 4 | 16 |
| Maximum output constant current per channel | | 1.2A | 360mA | 240mA | 60mA |
| Excellent output current accuracy | between channels . (max) | <±3% | <±3% | <±3% | <±3% |
| | between ICs . (max) | <±6% | <±6% | <±6% | <±6% |
| Thermal protection and flag | | Non | Yes | Yes | Yes |
| Package type | | TO-265 | SOP8 | SOP8 | TSSOP20 |

Applications:

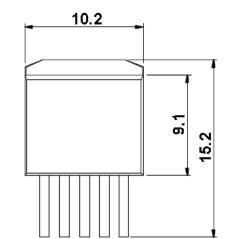
| | MBI1801 | MBI1802 | MBI1804 | MBI1816 |
|------------------------------|---------|---------|---------|---------|
| Automotive interior lighting | | • | • | • |
| Channel letter | | | | • |
| Decoration lighting | | | | • |
| High-flux LED lighting | • | • | • | |
| LCD backlight | | | • | |
| Photocopier | | | • | |
| Scanner | | | • | |


Outline Drawing (Unit:mm)

◆ MBI1801

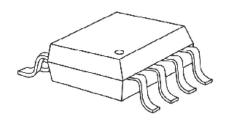


TO-265

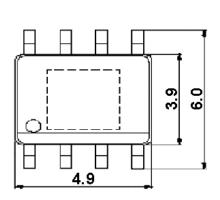




◆ MBI1802 MBI1804

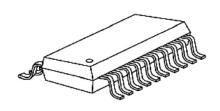


SOP-8





◆ MBI1816



TSSOP-20

